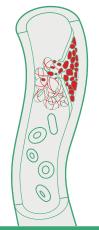


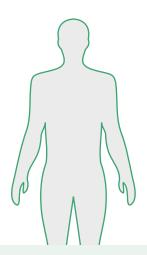
# Understanding Venous Thromboembolism (VTE)

Venous Thromboembolism (VTE) is a disorder that includes Deep Vein Thrombosis (DVT) and Pulmonary Embolism (PE)<sup>i</sup>.

#### Deep Vein Thrombosis (DVT)



Deep Vein Thrombosis (DVT) is when a blood clot develops deep inside the vein<sup>ii</sup>. It usually occurs inside a vein that is situated deep inside the body<sup>iii</sup>.



VTE affects approximately
2 in 1000 people annually

If left untreated 1 in 10 cases of DVT will result in Pulmonary Embolism (PE)<sup>iv</sup>.

### Symptoms of DVTvi:



Swelling in one or both legs



Pain or tenderness of legs, ankle or foot, which can feel like a cramp



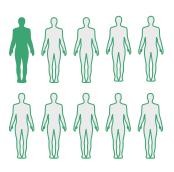
Warmth on the skin of your leg



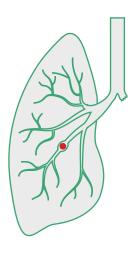
Tender or swollen veins

#### Pulmonary Embolism (PE)

1 in 10 cases of untreated DVT result in PE



Pulmonary Embolism (PE) is a blocked blood vessel in the lung. It usually occurs when a blood clot develops in a deep vein and travels to the lungs. PE affects approximately 7-8 in 10,000 people annually viii.



For every diagnosed case of PE

2.5 cases

of fatal PE were undiagnosed

PE can potentially be life threatening as the blockage limits blood flow to the lungi<sup>x</sup>. For every diagnosed case of PE, it is estimated that another 2.5 cases of fatal PE were undiagnosed<sup>x</sup>.

## Symptoms of PExi:



Shortness of breath



Pain in the chest



Breathing difficulties



Fainting or feeling Faint

#### Impact of VTE

more than
25,000
hospital deaths
annually

VTE is a leading cause of death and disability in the United Kingdom. Some estimates suggest that VTE is the number one cause of preventable deaths in hospital<sup>xii</sup>, causing more than 25,000 hospital deaths annually<sup>xiii</sup>.





VTE can also cause long-term disability. In addition to the mortality impact of VTE, approximately 36% of VTE patients will go on to have another VTE episode in the ten years following their initial diagnosis<sup>xiv</sup>, and an estimated 30% will develop post-thrombotic syndrome<sup>xv</sup>, which can cause chronic pain and swelling.

- National Heart, Lung and Blood Institute. Venous Thromboembolism.
   Available at www.nhlbi.nih.gov/health-topics/venous-thromboembolism [Accessed 8th September 2021].
- ii. CDC. What Is Venous Thromboembolism?. Available at www.cdc.gov/ncbddd/dvt/facts.html [Accessed 7th September 2021].
- NHS Inform. Deep Vein Thrombosis. Available at www.nhsinform.scot/illnesses-and-conditions/blood-and-lymph/deep-vein-thrombosis [Accessed 7th September 2021].
- iv. NHS Inform. Deep Vein Thrombosis. Available at www.nhsinform.scot/illnesses-and-conditions/blood-and-lymph/deep-vein-thrombosis [Accessed 7th September 2021].
- v. National Institute for Health and Care Excellence. Rivaroxaban for the treatment of pulmonary embolism and the prevention of recurrent venous thromboembolism, final scope. www.nice.org.uk/guidance/ta287/documents/pulmonary-embolism-acute-treatment-vte-prevention-rivaroxaban-appendix-b-final-scope2 [Accessed 8 September 2021].
- vi. WebMD. Deep Vein Thrombosis Symptoms. Available at www.webmd.com/dvt/deep-vein-thrombosis-dvt-symptoms [Accessed 7th September 2021].
- vii. NHS. Deep Vein Thrombosis. www.nhsinform.scot/illnesses-and-conditions/blood-and-lymph/deep-vein-thrombosis [Accessed 7th September 2021].
- viii. National Institute for Health and Care Excellence. Rivaroxaban for the treatment of pulmonary embolism and the prevention of recurrent venous thromboembolism, final scope. www.nice.org.uk/guidance/ta287/documents/pulmonary-embolism-acute-treatment-vte-prevention-rivaroxaban-appendix-b-final-scope2 [Accessed 8 September 2021].
- ix. Mayo Clinic. Pulmonary Embolism. Available at www.mayoclinic.org/diseases-conditions/pulmonary-embolism/symptoms-causes/syc-20354647 [Accessed 7th September 2021].
- x. National Confidential Inquiry into Patient Outcome and Death. Know the Score: A review of the quality of care provided to patients aged over 16 years with a new diagnosis of pulmonary embolism. Available at www.ncepod.org.uk/2019pe/PE\_Full%20report.pdf [Accessed 7th September 2021].
- xi. British Lung Foundation. What is Pulmonary Embolism And What Are The Symptoms?. Available at www.blf.org.uk/support-for-you/pulmonary-embolism/symptoms [Accessed 7th September 2021].
- xii. Thrombosis UK. Thrombosis Statistics. Available at www.thrombosisuk.org/thrombosis-statistics.php [Accessed 8 September 2021].
- xiii. House of Commons Health Committee Report. The Prevention of Venous Thromboembolism in Hospitalised Patients. 2005. www.publications.parliament.uk/pa/cm200405/cmselect/cmhealth/99/99.pdf.
- xiv. Khan F, Rahman A, Carrier M, Kearon C, Weitz J I, Schulman S et al. Long term risk of symptomatic recurrent venous thromboembolism after discontinuation of anticoagulant treatment for first unprovoked venous thromboembolism event: systematic review and meta-analysis. BMJ 2019; 366:14363 doi:10.1136/bmj.l4363.
- xv. Carrier M, Le Gal G, Wells PS, et al. Systematic review: case-fatality rates of recurrent venous thromboembolism and major bleeding events among patients treated for venous thromboembolism. Ann Intern Med. 2010;152:578–589.

This is not an official document of the House of Commons or the House of Lords. It has not been approved by either House or its committees. All-Party Parliamentary Groups are informal groups of Members of both Houses with a common interest in particular issues. The views expressed in this document are those of the group.

Healthcomms Consulting is supported by grants from Medtronic Ltd, Becton Dickinson, Boston Scientific, L&R and Cook Medical to undertake the secretariat functions of the APPG.